NOTE:

Please read all instructions carefully before using this product

**Table of Contents** 

Safety Notice

Important Assembly Information

Care and Maintenance

Parts List

Warranty

Ordering Parts

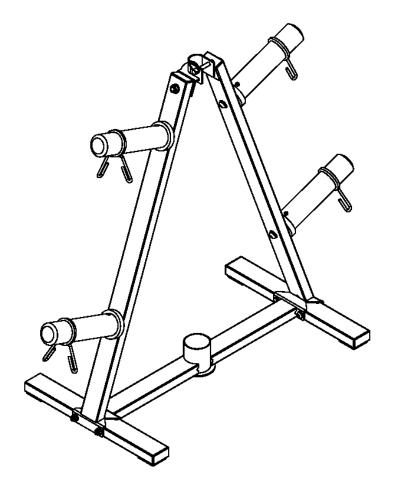
Model PT-5740

Retain This Manual for Reference

180702 OWNER'S MANUAL

# MARCY

# OLYMPIC PLATE TREE STORAGE RACK PT-5740



**IMPORTANT:** Please read this manual before commencing assembly of this product.

## IMPEX® INC.

2801 South Towne Avenue, Pomona, California 91766 Tel: (800) 999-8899 Fax: (626) 961-9966

www.marcypro.com

support@impex-fitness.com

#### **TABLE OF CONTENTS**

BEFORE YOU BEGIN	1
IMPORTANT SAFETY NOTICES	2
WARNING LABEL PLACEMENT	3
ĀSSEMBLY INSTRUCTION	4
CARE AND MAINTENANCE, WEIGHT CAPACITY & DIMS.	4
PARTS LIST	5
EXPLODED DIAGRAM	6
WARRANTY	7
ORDERING PARTS	7

### **BEFORE YOU BEGIN**

Thank you for selecting the MARCY OLYMPIC PLATE TREE STORAGE RACK PT-5740 by IMPEX® INC. For your safety and benefit, read this manual carefully before using the equipment. As a manufacturer, we are committed to provide you complete customer satisfaction. If you have any questions, or find there are missing or damaged parts, we guarantee you complete satisfaction through direct assistance from our factory. To avoid unnecessary delays, *please call our TOLL-FREE customer service number*. Our Customer Service Agents will provide immediate assistance to you.

Toll-Free Customer Service Number
1-800-999-8899
Mon. – Fri. 9 a.m. – 5 p.m. PST

www.marcypro.com
support@impex-fitness.com

#### **IMPORTANT SAFETY NOTICE**

This exercise equipment is built for optimum safety. However, certain precautions apply whenever you operate a piece of exercise equipment. Be sure to read the entire manual before you assemble or operate your equipment. In particular, note the following safety precautions:

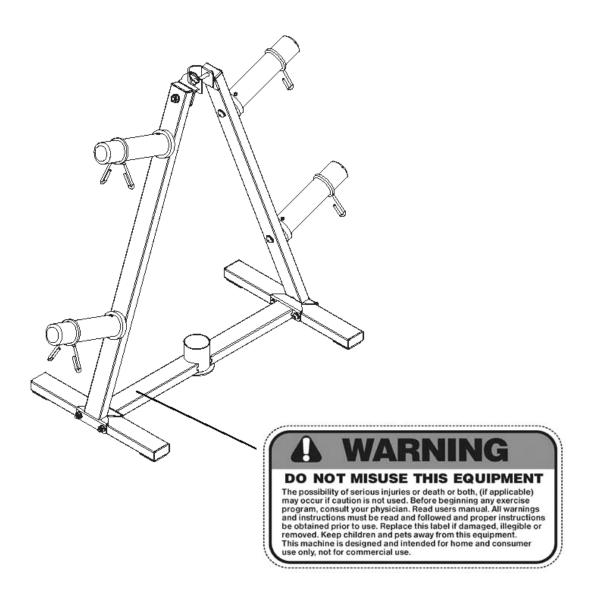
- 1. Keep children and pets away from the equipment at all times. DO NOT leave children unattended in the same room with the equipment.
- 2. Only one person at a time should use the equipment.
- 3. If the user experiences dizziness, nausea, chest pain, or any other abnormal symptoms, STOP the workout at once. CONSULT A PHYSICIAN IMMEDIATELY.
- 4. Position the equipment on a clear, leveled surface. DO NOT use the equipment near water or outdoors.
- 5. Keep hands away from all moving parts.
- 6. Always wear appropriate workout clothing when exercising. DO NOT wear robes or other clothing that could become caught in the equipment. Running or aerobic shoes are also required when using the equipment.
- 7. Use the equipment only for its intended use as described in this manual. DO NOT use attachments not recommended by the manufacturer.
- 8. Do not place any sharp object around the equipment.
- 9. Disabled person should not use the equipment.
- 10. Before using the equipment to exercise, always do stretching exercises to properly warm up.
- 11. Never operate the equipment if the equipment is not functioning properly.
- 12. A spotter is recommended during exercise.
- 13. This equipment is designed and intended for home and consumer use only, not for

commercial use.

WARNING: BEFORE BEGINNING ANY EXERCISE PROGRAM, CONSULT YOUR PHYSICIAN. THIS IS ESPECIALLY IMPORTANT FOR INDIVIDUALS OVER THE AGE OF 35 OR PERSONS WITH PRE-EXISTING HEALTH PROBLEMS. READ ALL INSTRUCTIONS BEFORE USING ANY FITNESS EQUIPMENT. IMPEX INC. ASSUMES NO RESPONSIBILITY FOR PERSONAL INJURY OR PROPERTY DAMAGE SUSTAINED BY OR THROUGH THE USE OF THIS PRODUCT.

SAVE THESE INSTRUCTIONS.

#### WARNING LABEL PLACEMENT

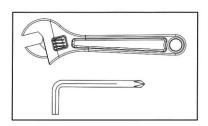


The warning labels shown here have been placed on the Cross Brace. If the labels are missing or illegible, please call customer service at 1-800-999-8899 for replacements. Apply the labels in the location shown.

#### **IMPORTANT ASSEMBLY INFORMATION**

- ❖ Tools Required for Assembling the Bench: Two Adjustable Wrenches and Allen Wrenches.
- NOTE: It is strongly recommended that this equipment is assembled by two or more people to avoid possible injury.
- Ensure Carriage Bolts are inserted through the SQUARE holes on components that need to be assembled. Attach washer only to end of the Carriage Bolt.
- Use Allen Bolts or Hex Bolts inserted through the ROUND hole on components that need to be assembled.
- Always wait until all bolts are assembled onto the bench before tightening the bolts. Do not tighten each bolt right after it is installed

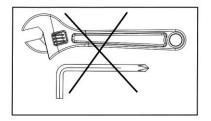
#### **Fasten Nuts and Bolts**



Securely tighten all Nuts and Bolts after all components have been assembled in current and previous steps.

NOTE: Do not over tighten any component with pivoting function.

Make sure all pivoting components are able to move freely.



Do not tighten all Nuts and Bolts in this step.

#### **CARE AND MAINTENANCE**

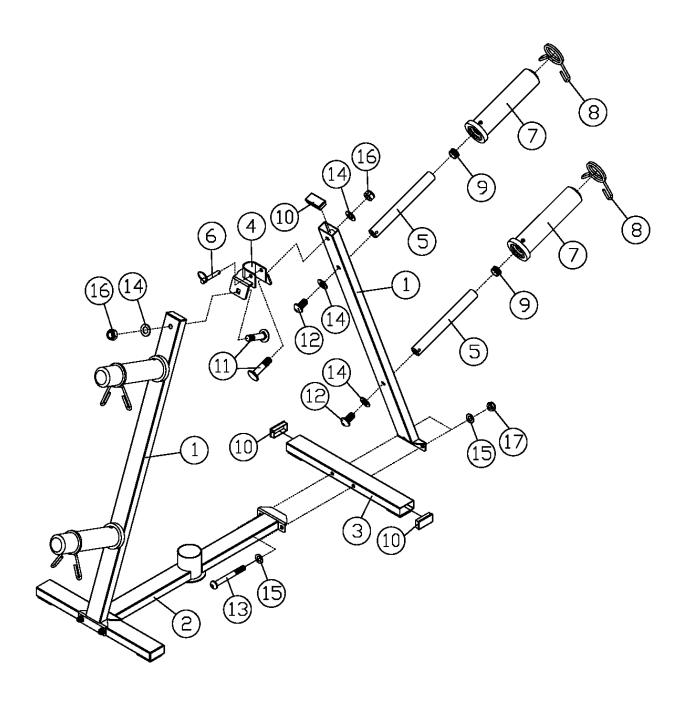
- 1. Lubricate moving parts with WD-40 or light oil periodically.
- 2. Inspect and tighten all parts before using the equipment.
- 3. The equipment can be cleaned using a damp cloth and mild non-abrasive detergent. DO NOT use solvents.
- 4. Examine the equipment regularly for signs of damages or wear.
- 5. Replace any defective components immediately and/or keep the equipment out of use until repair.
- 6. Failure to examine regularly may affect the safety level of the equipment.

#### WEIGHT CAPACITY AND DIMENSION

- 1. Maximum weight on Storage Pegs: 300 lbs.
- 2. Assembled Dimension: 37.5"x16"x33"

# PT-5740 PARTS LIST

PART NO.	DESCRIPTION	SIZE	QUANTITY
1	Upright Support		2
2	Base Frame		1
3	Base Brace		2
4	Bracket		1
5	Storage Peg		4
6	Locking Pin		1
7	Olympic Sleeve		4
8	Spring Collar	φ2"	4
9	End Cap	φ1"	4
10	Base Brace End Cap	1"×2"	6
11	Carriage Bolt	M10×1 5/8"	2
12	Allen Bolt	M10×5/8"	4
13	Allen Bolt	M8×2 3/4"	4
14	Washer	φ3/4"	6
15	Washer	φ5/8"	8
16	Aircraft Nut	M10	2
17	Aircraft Nut	M8	4
	Allen Key	4#	1
	Allen Key	5#	1
	Allen Key	6#	1





# LIMITED WARRANTY

IMPEX Inc. ("IMPEX<sup>®</sup>") warrants this product to be free from defects in workmanship and material, under normal use and service conditions, for a period of two years on the Frame from the date of purchase. This warranty extends only to the original purchaser. IMPEX's obligation under this Warranty is limited to replacing or repairing, at IMPEX's option.

All returns must be pre-authorized by IMPEX. Pre-authorization may be obtained by calling IMPEX Customer Service Department at 1-800-999-8899. All freights on products returned to IMPEX must be prepaid by the customer. This warranty does not extend to any product or damage to a product caused by or attributable to freight damage, abuse, misuse, improper or abnormal usage or repairs not provided by an IMPEX authorized service center or for products used for commercial or rental purposes. No other warranty beyond that specifically set forth above is authorized by IMPEX.

IMPEX is not responsible or liable for indirect, special or consequential damages arising out of or in connection with the use or performance of the product or other damages with respect to any economic loss, loss of property, loss of revenues or profits, loss of enjoyments or use, costs of removal, installation or other consequential damages or whatsoever natures. Some states do not allow the exclusion or limitation of incidental or consequential damages. Accordingly, the above limitation may not apply to you.

The warranty extended hereunder is in lieu of any and all other warranties and any implied warranties of merchantability or fitness for a particular purpose is limited in its scope and duration to the terms set forth herein. Some states do not allow limitations on how long an implied warranty lasts. Accordingly, the above limitation may not apply to you.

This warranty gives you specific legal right. You may also have other rights which vary from state to state. Register on-line at www.marcvpro.com

IMPEX<sup>®</sup> INC. 2801 South Towne Avenue Pomona, CA 91766

#### **ORDERING REPLACEMENT PARTS**

Replacement parts can be ordered by calling our Customer Service Department toll-free at **1-800-999-8899** during our regular business hours: Monday through Friday, 9 am until 5 pm Pacific standard time.

#### support@impex-fitness.com

When ordering replacement parts, always give the following information.

- 1. Model
- 2. Description of Parts
- 3. Part Number
- Date of Purchase